

Journal of Ornamental Plants Available online on: www.jornamental.com ISSN (Print): 2251-6433 ISSN (Online): 2251-6441

Trichoderma harzianum and Fe Spray Improve Growth Properties of *Spathiphyllum* sp.

Zahra Jalali*, Mahmood Shoor, Sayed Hosein Nemati and Hamid Rouhany Horticulture Department, Ferdowsi University of Mashhad, Khorasan razavi, Iran

Received: 14 July 2014Accepted: 12 September 2014*Corresponding author's email: M_jalaliiii@yahoo.com

Effects of Fe and Trichoderma harzianum Bi strain on plant growth and development of Spathiphyllum were investigated. Experiments were carried out in an glasshouse and in pots filled with soil, perlite and coco peat (1:1:1) were used as the growing medium. Plant roots (seedlings with three leaves) were inoculated with *Trichoderma* (0 and 8% w/w) as media mixture. Fe spray (0, 0.75, 1.5, 3 g/L), was applied 3 times on a month interval after Trichoderma inoculation. Factorial experiment was conducted in a completely randomized design with 3 replications. After six months, the plants were sampled for growth comparisons. Based on results Trichoderma improved morphological characteristics ($P \le 0.01$). There were differences between the untreated control and the treatments for all of the growth parameters with the exception of spathe area and number of flowers. Fe spray and intraction between Trichoderma and Fe significantly increased all morphological growth parameters with the exception of spathe area, leaf area and number of flowers. By applying *Terichoderma* sucker number (400%), leaf number (586%), sucker fresh weight (386 %) and sucker dry weight (583%) significantly increased compared with control. The data obtained from the experiment showed the potential of *Trichoderma* and Fe spray to enhance growth and development of Spathiphyllum sp. in greenhouse conditions.

Abstract

Keywords: Bi strain, Fe, Growth characteristics, Potted plant.

INTRODUCTION

Trichoderma is a saprophytic fungus which is used generally as a biological control agent against a wide range of economically important aerial and soil-borne plant pathogens (Papavizas, 1985). The genus Trichoderma is cosmopolitan in soils and on decaying wood and vegetable matter. Species of *Trichoderma* are frequently dominant components of the soil microflora in widely varying habitats. This may be attributable to the diverse metabolic capability of Trichoderma species and their aggressively competitive nature. Strains of Trichoderma are rarely associated with diseases of living plants, although an aggressive strain of Trichoderma causes a significant disease of the commercial mushroom (Muthumeenakshi et al., 1998). Trichoderma species are cosmopolitan and abundant fungi in soil in a wide range of ecosystems and climatic zones. They are characterized by rapid growth, capability of utilizing diverse substrates and resistance to noxious chemicals (Klein and Eveleigh, 1998). Trichoderma species can improve plant growth and development (De Souza et al., 2008; Gravel et al., 2007). Growth stimulation is evidenced by increases in biomass, productivity, stress resistance and increased nutrient absorption (Hoyos-Carvajal et al., 2009). In vitro studies have shown that micronutrients and insoluble phosphates became soluble and available, therefore useful to the roots interacting with Trichoderma in the root zone (Altomare et al., 1999). Various species of Trichoderma were also effective in the promotion of growth and yield of various crops (Bal and Altintas, 2006). T. harzianum and T. virens promoted growth of cucumber, muskmelon and cotton seedlings (Hanson, 2000; Poldma et al., 2000; Yedidia et al., 2001, Kaveh et al., 2011). Root and shoot growth of sweet corn were considerably increased by Trichoderma (Bjorkman et al., 1998). Several mechanisms, by which Trichoderma influences plant development were suggested, such as production of growth hormones (Windham et al., 1986), solubilization of insoluble minor nutrients in soil (Altomare et al., 1999) and increased uptake and translocation of less-available minerals (Inbar et al., 1994; Kleifeld and Chet, 1992). Uptake of certain minerals, such as P and N, is of key importance considering their role in plant growth (Johansen, 1999; Kim et al., 1997). Promotion of growth and yield by Trichoderma may also be a result of increased root area allowing the roots to explore larger volumes of soil to access nutrients, and increased solubility of insoluble compounds as well as increased availability of micronutrients (Altomare et al., 1999; Yedidia et al., 2001). The increased growth response of plants caused by Trichoderma depends on the ability of the fungus to survive and develop in the rhizosphere (Kleifield and Chet, 1992). A possible mechanism for increased plant growth is an increase in nutrient transfer from soil to root, which is supported by the fact that Trichoderma can colonize the interior of roots (Kleifield and Chet, 1992). Increasing effects of Trichoderma on plant growth and yield was suggested to be more pronounced in soils relatively poor in nutrients (Rabeendran et al., 2000). Availability of water in the soil may play an important role in facilitating establishment and effectiveness of Trichoderma in the soil (Altintas and Bal., 2007). In addition to having a stimulating effect on plant growth, exogenous IAA in the rhizosphere can also have a detrimental effect on the elongation of roots over a wide range of concentrations. Such an effect has been associated with an increase in the level of ethylene in the plant (Glick et al., 1998). IAA can increase the activity of ACC synthase, which catalyses the conversion of S-adenosyl methionine to ACC, the precursor of ethylene in the plant (Kende, 1993).

MATERIALS AND METHODS

An experiment was conducted in the greenhouse facilities at Ferdowsi University of Mashhad, Iran. Inoculum production of *T. harzianum* Bi was obtained from fungi collection of Ferdowsi University's plant protection department. The Bi strain was cultured on PDA and incubated at 25°C for 7 days. Four discs of 1.5 cm diameter were cut from the margin of *Trichoderma* colony and added to wheat grain, autoclaved two times in polyethylene bags (resistant to high temperatures) for 45 minutes, and placed at $25^{\circ}C \pm 5$, in laboratory condition. Ten days later, when the peat was

covered by *Trichoderma*, the contents of the bags were used as *Trichoderma* inoculums. Prepared inoculums were added to the main potting mixture (30% coco peat+ 40% fertile soil+ 30% perlite) at the rate of 0 and 8% of used medium.

Seedling preparation

Seedlings of *Spathiphyllum* were obtained from university greenhouse and were cultivated in pots with 10 cm in diameter.

Experimental Design and Data Analysis

To asses the effect of *Trichoderma* (Bi) and Fe spray on growth characteristics of *Spathiphyllum*, a factorial experiment was performed *in situ* using RCD with 8 treatments and three replications. The data was analyzed with JMP8 software. Tukey HSD was used for grouping and comparing the means.

RESULTS

Leaf count

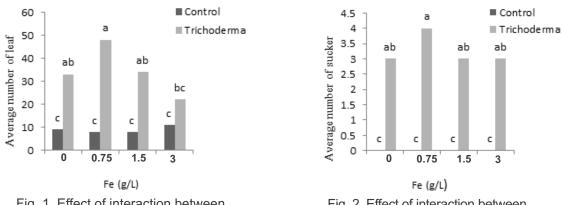
Leaf number was showed to be significant with applying *Trichoderma* and Fe treatments. Minimum number of leaf (7) was observed in 0.75 g/L Fe, whereas maximum number (48) was observed in *Trichoderma* and 0.75 g/L Fe interaction. Rising Fe treatments showed no significant leaf number increase, but adding *Trichoderma* had a noticeable increase. It means that interaction effects were the most effective for leaf number in this experiment. Fe treatments up to 0.75 were observed simulative for growth and leaf number, but higher concentrations decreased this trait which could be considered as a toxic influence (Fig. 1).

Sucker count

By applying *Trichoderma* and Fe treatments, number of sucker was significantly increased ($p \le 0.01$). Minimum (0) and maximun (4) number of sucker was observed in Fe treatments and in *Trichoderma* and 0.75 g/L Fe interaction, respectively. Rising Fe treatments showed no significant sucker number increase, but applying *Trichoderma* had a considerable increase. Generally interaction effects were the most effective in sucker number. Fe treatments up to 0.75 g/L were observed simulative for growth and sucker number, but higher concentrations decreased this trait which could be considered as a toxic influence (Fig. 2).

Sucker fresh weight

Sucker fresh weight was showed to be significant with applying *Trichoderma* and Fe treatments ($p \le 0.01$). Minimum weight was observed for Fe (0 g/L) which had no significant differences with 1.5 g/L Fe. Maximum weight was related to *Trichoderma* and 0 g/L Fe interaction. It means



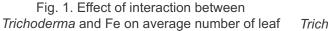
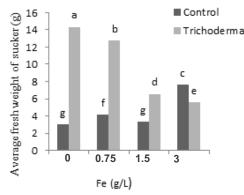


Fig. 2. Effect of interaction between *Trichoderma* and Fe on average number of sucker



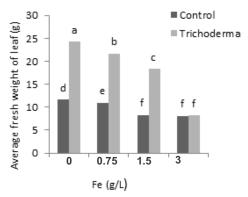


Fig. 3. Effect of interaction between Trichoderma Fig. 4. Effect of interaction between Trichoderma and and Fe on average fresh weight of sucker Fe on average fresh weight of leaf

that applying *Trichoderma* had a noticeable effect on sucker fresh weight increase with the exception of 3 g/L Fe. Increasing Fe levels, decreased average sucker fresh weight in Trichoderma treatments that seem to be due to the toxicity of high concentrations of Fe in plant (Fig. 3).

Leaf fresh weight

Leaf fresh weight was showed to be significant in the presence of Trichoderma and Fe treatments. The highest (24 g) weight was related to Trichoderma and 0 g/L Fe. While the lowest weight (7 g) was observed in 0 g/L Fe. It generally seem that Fe would not have any positive effect on this trait and with increasing concentration, decreases the average fresh weight of leaf. Trichoderma significantly increased leaf fresh weight. Interaction effects were less effective for this trait (Fig. 4).

Root fresh weight

Applying *Trichoderma* and Fe had a remarkable effect on root fresh weight (p≤0.01). Minimum fresh weight of root was observed in 3 g/lit Fe (8 g) and maximum weight was related to Trichoderma and 0/lit Fe (31 g). In Fe treatments with increasing level of Fe, decrease fresh weight of root. While, in *Trichoderma* and Fe interaction treatments, 0g/L Fe had a greater effect than others. This reduction in fresh weight in high concentrations could be due to a toxic influence (Fig. 5).

Flower fresh weight

Flower fresh weight was showed to be significant with applying *Trichoderma* and Fe treatments ($p \le 0.01$). For this trait the most effective treatment was *Trichoderma* and 0 g/L Fe, which was significantly more than other treatments (10.8 g). Minimum flower fresh weight was observed in Trichoderma and 3 g/L Fe (2 g). Rising Fe treatments showed significant leaf number decrease and by adding Trichoderma, just 0 and 1.5 g/L Fe showed an increase. It means that interaction effects were less effective for this trait (Fig. 6).

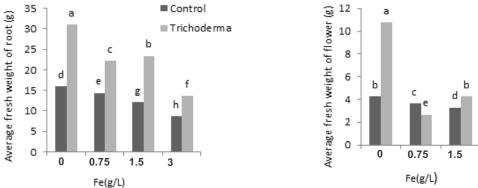
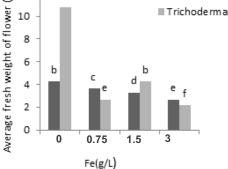


Fig. 5. Effect of interaction between *Trichoderma* and Fe on average fresh weight of root



■ Control

Fig. 6. Effect of interaction between Trichoderma and Fe on average fresh weight of flower

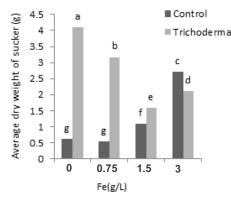


Fig. 7. Effect of interaction between *Trichoderma* and Fe on average dry weight of sucker

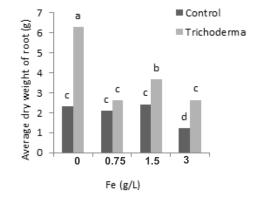


Fig. 8. Effect of interaction between Trichoderma and Fe on average dry weight of root

Sucker dry weight

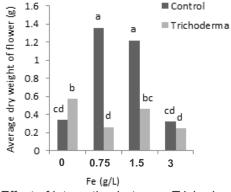
Applying Trichoderma and Fe had a remarkable effect on dry weight of sucker. Maximum weight(4.1 g) was observed in Trichoderma and 0 g/L Fe interaction whereas minimum weight (0.5 g) was related to 0.75 g/L Fe. Rising Fe treatments showed significant sucker dry weight increase and adding *Trichoderma* had a noticeable increase except in 3 g/L. It means that interaction effects were the most effective for sucker dry weight generally. Fe treatments up to 3 were observed simulative for growth and dry weight of sucker (Fig. 7).

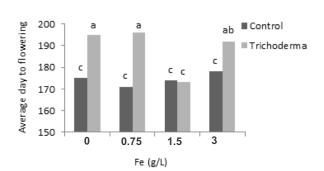
Root dry weight

Applying Trichoderma and Fe treatments, root dry weight was significantly increased.Minimum weight was observed in 3 g/L Fe (1.2 g), whereas maximum weight was related to Trichoderma and 0 g/L Fe interaction (6.15 g). Rising Fe treatments showed no significant weight increase, but adding Trichoderma had a noticeable increase in most treatments especially at 0 g/L Fe (37%). It means that interaction effects were the most effective for root dry weight in this experiment (Fig. 8).

Flower Dry Weight

Flower dry weight was showed to be significant in the presence of Trichoderma and Fe treatments. Dry weight of flower had the highest range in 0.75 g/L Fe (1.35 g) which had no significant differences with 1.5 g/L. Minimum weight was observed in Trichoderma and 3 g/L Fe (0.21 g). Application of Trichoderma could increased weight about 55% at 0 g/L Fe. It means that interaction effects were the less effective for flower dry weight. Fe treatments up to 0.75 g/L were observed simulative for growth and flower dry weight, but higher levels decreased this trait which could be considered as a toxic influence (Fig. 9).





and Fe on average dry weight of flower

Fig. 9. Effect of interaction between Trichoderma Fig. 10. Effect of interaction between Trichoderma and Fe on average day to flowering

C.V.	Leaf area
Trichoderma harzianum H	Bi (w/w)
0	35.30b
8%	58.89a
Fe (g/L)	
0	51.31a
0.75	38.97a
1.5	51.16a
3	46.93a

Table 1. Effect of Trichoderma harzianum Bi and dif	-
ferent levels of Fe on average leaf area	

Means with different letter have significant difference at p<0.01, Tukey HSD range test.

Day to flowering

Applying *Trichoderma* and Fe had a remarkable effect on day to flowering. Minimum time to flowering (170 days) was observed in 0.75 g/L Fe, whereas maximum (195 days) was related to *Trichoderma* and 0.75 g/L Fe interaction. Rising Fe treatments showed no significant increase, but adding *Trichoderma* had a noticeable increase, except at 1.5 g/L. It generally means that interaction effects were the most effective for day to flowering in this experiment. Fe treatments up to 0.75 were observed simulative, but higher concentrations decreased this trait which could be considered as a toxic influence (Fig. 10).

DISCUSSION

In this experiment, was observed Trichoderma (Bi) could significantly increase more morphological traits of Spathiphyllum. such as leaf number, sucker number, fresh and dry weight of leaf, sucker, root, flower and number day to flowering. Fresh weight, dry weight and leaf area of Spathiphyllum as well as seedling weight of cabbages were increased significantly by the application of Trichoderma (Poldma et al., 2000). The ability of Trichoderma to produce growth hormones (Windham et al., 1986), solubilization of insoluble minor nutrients in soil (Altomare et al., 1999), uptake and translocation of less-available minerals (Inbar et al., 1994; Kleifeld and Chet, 1992), increased root area allowing the roots to explore larger amount of soil to access nutrients and increased solubility of insoluble compounds as well as increased availability of micronutrients (Altomare et al., 1999; Yedidia et al., 2001), could be caused of the significant differences we observed in this study. Dry weight of leaf, sucker and root in the present work was significantly increased which is contrary to the findings of Yeidia et al. (2001). The effect of Trichoderma on leaf number was significant either. In most cases, increasing Fe concentration reduced traits, which could be considered as a toxic influence. Generally 0 g/lit Fe were most effective in improving the growth characteristics. Although Fe is an essential element for plants, Fe excess is believed to generate oxidative stress (Halliwell and Gutteridge, 1984). Toxic reduced O₂, species are inevitable by-products of biological oxidations. The toxicity of the relatively non-reactive superoxide radicals and H₂O₂, arises by the Fe-dependent conversion into the extremely reactive hydroxyl radicals (Haber-Weiss reaction) that cause severe damage on membranes, proteins, and DNA (Halliwell and Gutteridge, 1984).

CONCLUSION

In conclusion, using *Trichoderma* (Bi) could increase most studied characteristics of *spathiphyllum* in this experiment and improve rate of growth and development in plant. Also, different levels of Fe increased most studied traits in this experiment. Based on the results of this study, *Trichoderma* (Bi) and 0g/L Fe had better results in improved traits of *Spathiphyllum*.

Literature Cited

- Altintas, S. and Bal, U. 2007. Effects of the commercial product based on *Trichoderma harzianum* on plant, bulb and yield characteristics of onion. Scientia Horticulturae, Corrected Proof, Available on line 31 December 2007; Doi: 10.1016/ J. Scienta. 11.012.
- Altomare, C., Norvell, W.A., Björkman, T. and Harman G.E. 1999. Solubilization of phosphates and micronutrients by the plant-growth-promoting and biocontrol fungus *Trichoderma harzianum* Rifai 1295-22. Applied and Environmental Microbiology. 65: 2926-2933.
- Bal, U., Altintas, S. 2006. A positive side effect from *Trichoderma harzianum*, the biological control agent: Increased yield in vegetable crops. Journal of Environmental Protection and Ecology, 7 (2):383-387.
- Bjorkman, T., Blanchard, L.M. and Harman, G.E. 1998. Growth enhancement of shrunken-2 sweet corn by *Trichoderma harzianum* 1295-22: effect of environmental stress. Journal of Horticalture Science.123: 35–40.
- De Souza, J.T., Bailey, B.A., Pomella, A.W.V., Erbe, E.F., Murphy, C.A., Bae, H. and Hebbar, P.K. 2008. Colonization of cacao seedlings by *Trichoderma stromaticum*, a mycoparasite of the witches broom pathogen, and its influence on plant growth and resistance. Journal of Biological Control, 46: 36–45.
- Glick, B.R., Penrose D.M. and Li, J. 1998. A model for lowering plant ethylene concentrations by plant growth promoting rhizobacteria. Journal of Theoretical Biology, 190: 63-68.
- Gravel, V., Antoun, H. and Tweddell, R.J. 2007. Growth stimulation and fruit yield improvement of greenhouse tomato plants by inoculation with *Pseudomonas putida* or *Trichoderma atroviride*: possible role of indole acetic acid (IAA). Journal of Soil Biology and Biochemistry, 39: 1968–1977.
- Halliwell, B., Gutteridge, J.MC. Oxygen toxicity, oxygen radicals, transition metals and disease. Biochemical Journal publishes 219: 1-14.
- Hanson, L.E. 2000. Reduction of *Verticillium* wilt symptoms in cotton following seed treatment with *Trichoderma virens*. Journal of Cotton Science, 4: 224-231.
- Hoyos-Carvajal, L., Orduz, S. and Bissett, J. 2009. Growth stimulation in bean (Phaseolus vulgaris
- L.) by Trichoderma. Journal of Biological Control, 51:409-416.
- Inbar, J., Abramsky, M and Chet, I. 1994. Plant growth enhancement and disease control by *Trichoderma harzianum* in vegetable seedlings under commercial conditions. Journal of Plant Pathology, 100:337–346.
- Johansen, A. 1999. Depletion of soil mineral N by roots of *Cucumis sativus* L. colonized or not by arbuscular mycorrhizal fungi. Journal of Plant and Soil, 209: 119–127.
- Kaveh, H., Vatandoost, S., Aroiee, H. and Mazhabi, M. 2011. Would *Trichoderma* Affect Seed Germination and seedling quality of two muskmelon cultivars, khatooni and qasri and increase their transplanting success. Journal of biological environment., 5(15):169-175.
- Kende, H. 1993. Ethylene biosynthesis. Review of Plant Physiology, 44, 283–307.
- Kim, K.Y., Jordan, G.A., McDonald, D. 1997. Solubilization of hydroxyapatite by *Enterobacter* agglomerans and cloned *Escherichia coli* in culture medium. Journal of Biology and Fertility Soils, 24: 347–352.
- Kleifield, O., and Chet, I. 1992. *Trichoderma* plant interaction and its effect on increased growth response. Journal of Plant and Soil, 144: 267–272.
- Klein, D. and Eveleigh, E. 1998. Ecology of *Trichoderma* In *Trichoderma* and *Gliocladium*. Basic Biology, Taxonomy and Genetics. Kubicek, C.P. and Harman, G.E. (eds). London, UK: Taylor and Francis, pp. 57–74.
- Muthumeenakshi, S., Brown, A.E, Mills, P.R. 1998. Genetic comparison of the aggressive weed mould strains of *Trichoderma harzianum* from mushroom compost in North America and the British Isles. Mycological Research, 102:385-390.
- Papavizas, G.G. 1985. Trichoderma and Gliocladium: biology, ecology and potential for biocontrol.

Annual Review of Phytopathology, 23: 23 - 54.

- Poldma, P., Merivee, A., Johansson, P., Ascard, J. and Alsanius, B., 2000. Influence of biological control of fungal diseases with *Trichoderma* spp. on yield and quality of onion., In: 'New Sights in Vegetable Production'. Nordic Association of Agricultural Scientists, NJF Seminariumnr. 329. Segadi, Estonia, 05-08.09.2001, ISSN 0333-1350, 2001. pp. 48-52.
- Rabeendran, N., Moot, D.J., Jones, E.E. and Stewart, A. 2000. Inconsistent growth promotion of cabbage and lettuce from *Trichoderma* isolates. Journal of Plant Protection, 53:143-146.
- Windham, M. T., Elad, Y. and Baker, R. 1986. A mechanism for increased plant growth induced by *Trichoderma* sp. Phytopathology. 76:518-521.
- Yedidia, I., Srivastva, A.K., Kapulnik, Y. and Chet, I. 2001. Effects of *Trichoderma harzianum* on microelement concentrations and increased growth of cucumber plants. Journal of Plant and Soil, 235: 235-242.