scientific reports

Check for updates

OPEN Behavior of volcanic ash-soil mixtures under one-dimensional compression testing

Mohammad Amin Sayyah¹, Saeed Abrishami^{1⊠}, Pooya Dastpak² & Daniel Dias³

Volcanic ashes (VA) are one of the by-products of explosive volcanic eruptions. They can be used as a soil stabilizer due to their cementitious properties as an eco-friendly soil stabilization approach. In this study, the impact of VA as an additive material (up to 20%) was investigated on the behavior of a clayey soil under one-dimensional compression tests and uniaxial compression tests. To this aim, the VA percentage effect, curing conditions, i.e. the optimum moisture content (OMC) and saturated sample, and curing time, on the oedometer modulus, and the uniaxial compression strength (UCS) are investigated. Results show that the addition of VA increases the UCS continuously in saturated conditions. However, this improvement is considerable for 5% additional VA at the OMC state and it induces 325% improvement in UCS. The maximum improvement of UCS occurs at 20% addition of VA in saturated condition. It was also revealed that VA-soil mixtures are more sustainable at low stress levels and the oedometer modulus increases with the VA addition. A long-term curing time leads to an increase of the fabricated bonds due to the pozzolanic reaction. Additional VA has no significant effect on the consolidation parameters specifically for short-term curing time.

Abbreviations

Volcanic ash
Calcium silicate hydrate
Calcium aluminate hydrate
Scanning electron microscopy
Energy dispersive spectroscopy
Optimum moisture content
Maximum dry density
Improvement factor
Uniaxial compression strength

List of symbols

VA _n D _t -OMC	N percentage of volcanic ash-soil mixture cured in t days at optimum moisture content
	condition
VA_nD_t-S	N percentage of volcanic ash-soil mixture cured in t days at the saturated condition
Esec	Secant modulus of elasticity
σv	Vertical stress
ε	Vertical strain
E _{ss}	Oedometer modulus of stabilized soil
Ens	Oedometer modulus of non-stabilized soil
k	Constant parameter
n	Constant parameter
C _c	Compression index
C _s	Swelling coefficient
$\tilde{C_r}$	Recompression index

¹Department of Civil Engineering, Faculty of Engineering, Ferdowsi University of Mashhad, Mashhad, Iran. ²Department of Civil, Environmental, and Ocean Engineering, Stevens Institute of Technology, Hoboken, NJ 07030, USA. ³Univ. Grenoble Alpes, CNRS, Grenoble INP, 3SR Lab, 38000 Grenoble, France. [™]email: s.abrishami@um.ac.ir

During recent decades, soil improvement and stabilization of road construction projects have considered ecofriendly approaches regarding the restrictions and available sources. The adopted solutions consider the use of geosynthetics¹⁻³, the addition of polymer/biopolymer to the soils⁴⁻⁶, or, the addition of different sorts of waste materials such as tires or, crushed glass⁷⁻¹¹. Based on previous studies, soil stabilization is a significant and cost-effective method for the road sustainability¹². Chemical improvement of soils is one of the most common techniques which can be in accordance with the environment and project expenses. Nowadays, chemical improvements are performed by using cementitious materials such as cement, lime and, pozzolans¹²⁻¹⁶.

Even though cement and lime have high performance and efficiency in soil stabilization, several environmental problems such as degradation and pollution can be caused during the manufacturing process or usage^{12,17}. Throughout recent years, regarding the problems associated with cement and lime mixture in soils, using environmentally friendly waste materials became widespread among engineers. Noting the previous efforts, using pozzolans as a soil improvement material becomes a popular topic among investigators since it has relatively no negative environmental issue^{12,17}. Pozzolans are siliceous based materials which are diversified according to the way they are produced (fly ashes, volcanic ashes, husk ashes, or others). Using pozzolans can be productive for the air pollution reduction as well as saving energy and greenhouse emissions^{17,18}.

The potential of using waste materials produced by agricultural fields and industrial firms namely, fly ashes, slags, tires, glasses, and grain shells were recently investigated^{8,19–26}. Fly ashes and Volcanic Ashes (VA) which are respectively wasted by coal-fired furnaces and volcanic eruptions can be chosen as an appropriate replacement of cement/lime and they can also be used to stabilize soil. Numbers of researchers have studied the behavior of VA under different conditions. In order to evaluate the soil improvement using additional cementitious materials, the bonding between the particles, and strength properties should be estimated²⁷. To this aim, standard conventional tests can be performed such as direct shear tests, triaxial tests, uniaxial, confined compression tests, and California Bearing Ratios (CBR). Adding pozzolans to the soil mass can improve the soil properties such as strength, friction angle, cohesion and, CBR^{21–33}.

Liu et al.²⁸ added fly ash-based geopolymers to stabilize loess soils. The ratio between the fly ash and loess soil used in their study were equal to 10%, 20%, and 30%. With increasing the fly ash proportion, both young modulus and compression strength increase. Xiao et al.²⁹ investigated the impact of additional fly ash on the improvement of marine clays by uniaxial compression tests. The improvement significantly depends on the curing period, fly ash content, and water content. They stated that for the specimen with the higher fly ash content (34.5%) and 90–150 curing days, the compression strength highly increases (up to 85%). Furthermore, compared to ordinary Portland cement, the effectiveness of a long curing period is greater when fly ashes are used as an additive material²⁹. Mir and Sridharan³⁰ studied the effect of additional fly ashes on the compressibility index of clayey soil mixtures using one-dimensional compression tests at three different curing times: 1, 7, and 28 days. For the long-term condition, the optimum percentage of additional fly ash was approximatively equal to 20% for the compressibility properties improvement. However, the optimum fly ash content was equal to 60% for the short-term period. According to the results obtained by Ma et al.³¹, using fly ash as a stabilizer increases the secant modulus as well as the compression strength by increasing the curing time.

Solanki et al.³², Pinilla et al.³³, and Edil et al.³⁴ used fly ash as an additive and conducted several CBR tests to determine the resilient modulus. The addition of fly ash leads to a significant increase of the resilient modulus. Moreover, the resilient modulus behavior has a nonlinear relationship with curing time as well as with moisture content. Pandian and Krishna³⁵ addressed the impact of two different kinds of fly ashes on CBR tests (class C and class F). Fly ash allowed to improve the mechanical resistance. The difference between these two types of fly ashes is related to the amount of calcium. This substance plays an important role in pozzolanic reactions³⁶. Turner³⁷ used fly ash as a stabilizer material for aggregate-surfaced roads. Additional fly ash has a significant effect on the strength parameters of the subgrade. The effect considerably depends on the water/stabilizer ratio. It was also observed that fly ash addition led to the design thickness decrease about five times which then increase the cost effectiveness.

Various investigations conducted on the application of VA alone or incorporating them with lime or cement in different pavement layers, subgrades, capping layers, or subbases. Bahadori et al.²⁷ used three different VAs, extracted from different regions, to stabilize marly soils. The soil plasticity index decreased by adding VA considerably. The elasticity modulus determined by uniaxial compression tests increased. Hossain et al.¹² and Hossain and Mol³⁸ stabilized clayey soils using VA. The durability of the stabilized soil mass was evaluated by investigating the soaking impact on strength, water absorbability, and drying shrinkage. Adding a high percentage of VA (up to 20%) has a greater impact than using a combination of cement and VA. Hastuty and Ramadhany³⁹ performed CBR and uniaxial tests to assess the VA addition on the clay performance. VA-soil mixtures have a higher strength and CBR values. Iskandar et al.⁴⁰ carried out several CBR and uniaxial tests. They observed that the addition of VA and gypsum improves both the CBR and uniaxial strength of more or less 100%.

The downtown of Mashhad, (capital of Khorasan Razavi, a province of Iran) contains decayed clayey soils that are composed of fine particles. These fine-grained soils have poor properties such as weak strength, lack of appropriate strength, and low stiffness. Therefore, a soil stabilization is required to ensure the sustainability and displacements led by external loads due to constructions.

As indicated in the literature, the majority of investigations are related to the fly ash soil stabilization and the effect of additional VA is not well investigated. Only a few efforts have addressed the effectiveness of VA on the mechanical properties of soils^{12,33–35,39}. Compressibility, and consolidation behavior of the stabilized clay as subgrade materials are critical issues for infrastructures construction. Consolidation behavior of VA-soil mixture was studied so far. Thus, the primary goal of this study is to understand the consolidation behavior of the VA-soil mixture in two possible curing conditions namely the Optimum Moisture Content (OMC) and saturated conditions for 7, 14, 28, and 90 days. In addition, the oedometric properties of the VA-soil mixture are determined for the first time in this study. The oedometric properties are often used for settlements estimation and numerical

Soil properties	Value			
Specific gravity	2.7			
Grain size analysis (%)				
Gravel	4.5			
Sand	16.4			
Silt	63.6			
Clay (particle size < 0.002 mm)	15.5			
Consistency limit				
Liquid limit	26.0			
Plastic limit	21.1			
Plastic index	4.9			
USCS classification	CL-ML			
AASHTO classification	A-6			

Table 1. Soil properties.

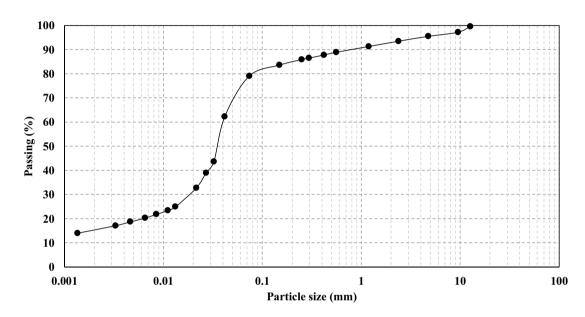


Figure 1. Soil grain size distribution.

modeling. Also, the consolidation parameters namely the compression index (C_c), swelling coefficient (C_s), and recompression index (C_r) for the saturated conditions are measured for the VA-soil mixture at different curing times. Last but not least, the oedometer elasticity modulus of the VA-soil mixture is determined at different stress levels, from 25 to 400 kPa. This parameter is the most important one for the settlements estimation. To this aim, several standard tests namely, proctor tests, one-dimensional compression, and uniaxial compression tests were conducted. Four proportions of VA, 5%, 10%, 15%, and 20%, are mixed with clayey soils. The samples were prepared and cured at the OMC and saturated conditions representing the in-site project limitations namely weather condition. Uniaxial Compression Strength (UCS) at both OMC and saturated conditions are determined. Also, Scanning Electron Microscopy (SEM) and Energy Dispersive Spectroscopy (EDS) were used to show the bond formations before and after treatment.

Materials

Clayey soil. The soil used in this research was extracted from the center of Mashhad—Iran. The soil physical and mechanical properties were determined according to the American Society for Testing and Materials (ASTM)⁴¹⁻⁴³. These properties are presented in Table 1. The soil is classified as CL-ML as per Unified Soil Classification System (USCS)⁴⁴ and as A-6 according to the AASHTO classification standard (ASTM D3282)⁴⁵. Figure 1 shows the soil grain size distribution curve. Table 2 describes its chemical properties and elements. The maximum amount of chemical compound is CaCO₃ with 14.55%. CaO is produced by the water presence within the soil having CaCO₃ compounds. Consequently, additional pozzolans containing either SiO₂, Al₂O₃, or Fe₂O₃ compounds will react with the produced CaO, and will create Calcium Silicate Hydrate (CSH) and Calcium Aluminate Hydrate (CAH) which causes the soil improvement²⁷.

pH	7.95
CL (%)	0.02
SO ₄ (%)	0.1
CaCO ₃ (%)	14.55
MgCO ₃ (%)	2.01

Table 2. Chemical properties of the clayey soil.

Chemical composition	Natural pozzolan (%)
SiO ₂	69.54
Al ₂ O ₃	15.68
CaO	3.77
Fe ₂ O ₃	2.30
K ₂ O	2.22
MgO	0.83
MnO	0.09
Na ₂ O	4.60
P ₂ O ₅	0.11
TiO ₂	0.29
LOI	0.48

Table 3. Chemical compounds and elements of the volcanic ash (VA).

Volcanic ash (VA). The pozzolan used in this research was extracted from a natural pozzolan mine located at 140 km northwest of Mashhad in Iran. The coarser particles were passed throughout a crusher machine and a #200 sieve to assure that the VAs particle sizes are fine enough. The specific gravity (G_s) of the VA is 2.05 based on the ASTM D854-14⁴³. It is classified as a N pozzolanic material according to ASTM C618⁴⁶ standard. Table 3 describes the chemical compounds and elements of the VA estimated according to the X-Ray Diffraction (XRD) technique. Figure 2 illustrates the soil and VA used in this study. Figure 3 shows the Scanning Electron Microscope (SEM) photos of the soil and VA. In terms of grain size and shape, the soil sample (Fig. 3a) has larger and smoother particles compared to VA (Fig. 3b). In fact, due to the shattering process, VA has angular particle shapes.

Experimental program

A series of standard tests including compaction, uniaxial compression, and one-dimensional compression tests were conducted to investigate the VA addition effect on the soil improvement performances.

These tests were carried out considering various curing times and percentages of VA. It is worth noting that compaction and uniaxial tests were performed for validation and control of the improvement procedure. In order to study the oedometric parameters and consolidation parameters, one-dimensional compression tests were conducted. A period 28 days was considered for the curing time in the uniaxial compression tests. In terms of one-dimensional compression tests, Table 4 summarizes the varied parameters and the testing program. The general designation of each test is named VA_nD_t -X in which, VA_n indicates the n VA-soil mixture percentage, D_t the t curing time days, and X the curing conditions. VA_0 , VA_5 , VA_{10} , VA_{15} , and VA_{20} respectively stand for 0, 5, 10, 15, 20% of VA-soil mixtures. These mixtures are based on previous investigations³¹. The curing procedure is done at the Optimum Moisture Content (-OMC) or in Saturated (-S) conditions in 7, 14, 28, and 90 days. For instance, VA_5D_7 -S represents 5% of VA in 7 curing days considering saturated conditions. It should be noted that all the tests were performed at a relative standard proctor compaction (RC) of 90%.

Sample preparation and testing procedure

The dried soil was mixed with the desired percentage of VA in dry conditions. A homogenous mix of the VAsoil was prepared by adding water and then mixed vigorously. The admixture was then wrapped in plastic bags and continuously mixed by shaking. Finally, the bags were stored until conducting the test. Considering ASTM D698⁴⁷, the standard proctor compaction test was carried out to determine the OMC and Maximum Dry Density (MDD) of the VA-soil mixture (different VA contents). In these tests, no curing time was considered, and they were immediately carried out after preparation. Cylindrical specimens with 50 mm of diameter and a height of 100 mm were utilized for determining the Uniaxial Compression Strength (UCS) following the ASTM D2166⁴⁸. It is worth noting that remolded samples were prepared with OMC based on the moist-tamped method⁴⁹. All prepared specimens were again wrapped into plastic bags and maintained for several days inside a curing chamber with a controlled temperature of 23 ± 2 °C. In terms of saturated curing conditions, the samples were drowned into a pot full of water. A displacement control loading was applied with a rate of 1 mm/min for the




Figure 2. Materials used in this research: (a) clayey soil, (b) volcanic ash (VA).

uniaxial tests. This loading rate value corresponds to the deformation rate which is created beneath the pavement subgrades due to the traffic loads³⁸.

One-dimensional compression tests were carried out on the stabilized soils regarding ASTM D2435⁵⁰. A cylindrical mold of 75 mm in diameter and 20 mm in height was used for these tests. The specimen preparation was similar to the uniaxial compression tests, but the samples were placed in a curing chamber for 7, 14, 28, and 90 days. For each percentage of VA, two samples were reconstituted, i.e. for saturated and OMC testing conditions. Moreover, in terms of saturated condition, after assembling the porous stones on the top and bottom of the sample, the pot of the one-dimensional compression apparatus was brimmed with water and the temperature of the testing room kept constant at 23 ± 2 °C (see Fig. 4). The stress level in this tests is limited to 400 kPa which corresponds to secondary roads³⁷.

Results and discussions

Effect of VA on OMC and MDD. Figure 5a illustrates the dry density variation with the moisture content for different VA percentages. Figure 5b shows the results of the conducted standard proctor tests. The VA percentage impact on OMC and MDD is presented. By increasing the VA-percentage, from 0 to 20%, the MDD decreases approximately 9% (from 1920 to 1750 kg/m³). This trend can be attributed to the VA specific gravity and the grain size distribution of the mixture which was also observed by Hossain and Mol³⁸.

At first, additional VA powder coats the soil particles. It leads to coarser particles admixture and the free space volume increases consequently. However, the free space (void ratio) enlarges until the VA coats all particles surface. Then, more VA addition to the soil will fill free spaces, and the void ratio decreases³⁸. The impact of adding more VA to the soil will then become low. This behavior can also be delineated by Fig. 6 which reveals the void ratio variation with the VA percentage. By increasing VA percentage, the void ratio increases of 10% and tends to decrease afterward. This reduction can be due to the VAs particle size.




Figure 3. SEM micrographs of used materials; (**a**) clayey soil, (**b**) volcanic ash (VA).

An adverse trend is observed for the optimum moisture content variation versus the VA percentage. The OMC increases up to 2% by adding 20% of VA and the amount of water is in direct relationship with the VA content. As addressed by different researchers like Hossain and Mol³⁸. They mentioned that this trend can be attributed to the VA-soil admixture water absorption for pozzolanic reactions.

Figure 7 illustrates the SEM photos for the $VA_{10}D_{90}$ -S sample. Fine grains of VA cover the clay particles, and chemical bonds are fabricated. The chemical bonds contain CSH and CAH (bright spots in Fig. 7). An Energy Dispersive Spectroscopy (EDS) test was carried out to determine the compounds within the crystal bonds. As shown in Fig. 8, the amount of calcium found in CSH and CAH is high. Thus, the bright spots which are representing the solid bonds, are produced by the pozzolanic reaction²⁷.

Effect of VA on UCS. Figure 9 demonstrates the effect of adding VA on the UCS after 28 curing days. The UCS is around 17 kPa, while it raises up to 147 kPa for stabilized soils with 20% of VA. It represents an improvement of 760% once it is cured considering a saturated state (Fig. 9a). The presence of VA in the soil induces resistance bonds which leads to the soil cohesion enhancement and higher UCS.

On the other hand, UCS considering the OMC curing conditions increases as well, however, the largest strength appeared for VA₅. Indeed, by adding 5% of VA to the soil, UCS starts from 45 kPa at VA₀ and sharply increases to 170 kPa (277% of improvement) for VA₅. Then it decreases non-linearly when adding extra VA to the soil, to approximately 74 kPa (64% of improvement) for VA₂₀ (Fig. 9b). This trend was also been observed by²⁷. The pozzolanic reactions cannot be completed due to the lack of water and this can make the situation worse by adding extra VA which leads to a higher void ratio in the soil sample. Moreover, VA particles are naturally non-cohesive, thus, by adding extra VA, the UCS decreases due to the absence of bonds.

Oedometer modulus. A total of 36 1-D compression tests were conducted to investigate the VA addition effect on the oedometer modulus. To this aim, the secant elasticity modulus was determined for five stress levels,

Soil (%)	Volcanic Ash, VA (%)	Curing condition	Curing period (day)	Designation
100		OMC	0	VA ₀ D ₀ -OMC
	0	Saturated	0	VA0D0-S
95	5	ОМС	7	VA5D7-OMC
			14	VA ₅ D ₁₄ -OMC
			28	VA5D28-OMC
			90	VA5D90-OMC
		Saturated	7	VA5D7-S
			14	VA5D14-S
			28	VA5D28-S
			90	VA5D90-S
			7	VA ₁₀ D ₇ -OMC
		OMC	14	VA ₁₀ D ₁₄ -OMO
		OMC	28	VA10D28-OMC
20	10		90	VA10D90-OMC
90	10	Saturated	7	VA10D7-S
			14	VA10D14-S
			28	VA10D28-S
			90	VA10D90-S
		ОМС	7	VA ₁₅ D ₇ -OMC
	15 –		14	VA ₁₅ D ₁₄ -OMO
85			28	VA ₁₅ D ₂₈ -OMO
			90	VA15D90-OMC
		Saturated	7	VA15D7-S
			14	VA15D14-S
			28	VA15D28-S
			90	VA15D90-S
	20	ОМС	7	VA ₂₀ D ₇ -OMC
			14	VA20D14-OMC
			28	VA ₂₀ D ₂₈ -OMO
30			90	VA20D90-OMC
30		Saturated	7	VA20D7-S
			14	VA20D14-S
			28	VA20D28-S
			90	VA20D90-S

Table 4. Testing program.

.....



Figure 4. One-dimensional compression test; (**a**) under the loading application, (**b**) curing samples at saturated conditions, (**c**) curing sample at optimum moisture content (OMC) conditions.

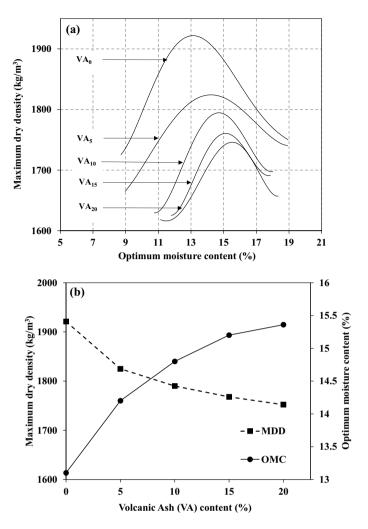


Figure 5. (a) Variation of the dry density with the moisture content, (b) variation of the maximum dry density (MDD) and optimum moisture content (OMC) with the volcanic ash (VA) content.

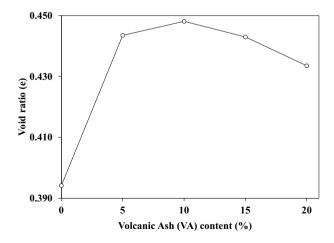


Figure 6. Variation of the void ratio with the volcanic ash (VA) content.

.....




Figure 7. SEM micrograph of the $VA_{10}D_{90}$ -S treated soil.

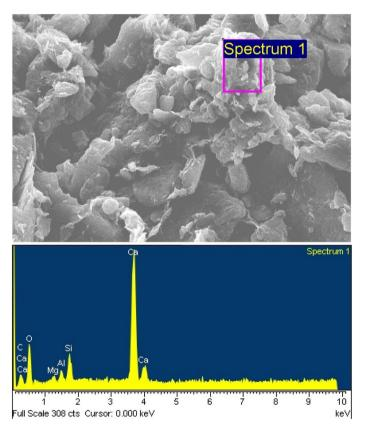


Figure 8. EDS graph of the VA₁₀D₉₀-S pozzolanic products.

25 kPa, 50 kPa, 100 kPa, 200 kPa, and 400 kPa. Figure 10 shows the stress-strain curves for four different tests, VA_0D_0 -OMC, VA_0D_0 -S, $VA_{15}D_{90}$ -OMC, and $VA_{15}D_{90}$ -S. For a constant stress level, by adding VA to the soil, the displacements become lower for both OMC and saturated conditions when compared with the non-stabilized soil case. The secant elasticity modulus is calculated according to the following equation (Eq. 1) and Fig. 10.

$$E_{sec} = s_v / \varepsilon \tag{1}$$

In this study, a parameter is named IF, Improvement Factor. It can be obtained using the following equation:

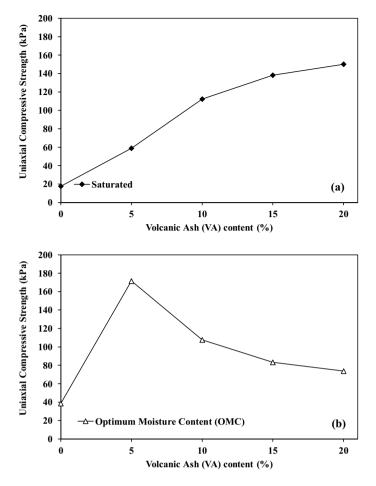


Figure 9. Influence of volcanic ash (VA) content on uniaxial compression strength (UCS); (**a**) at saturated condition, (**b**) at optimum moisture content (OMC) condition.

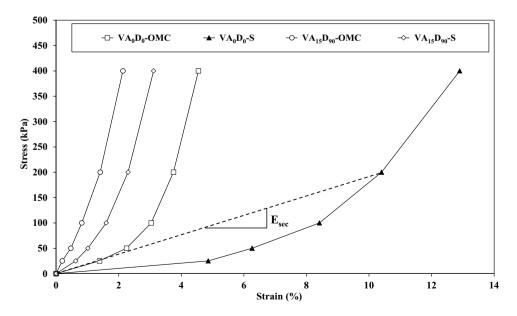


Figure 10. One-dimensional compression stress-strain curve.

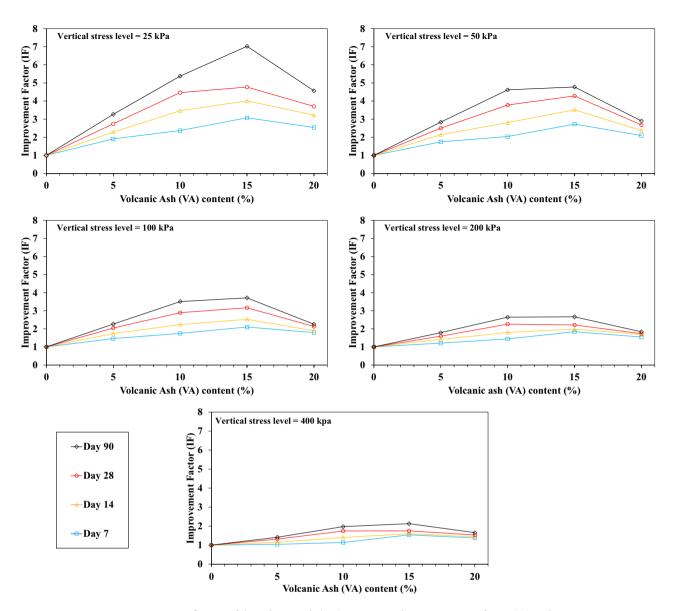


Figure 11. Influence of the volcanic ash (VA) content on the improvement factor (IF) at the optimum moisture content (OMC) condition.

$$IF = E_{ss}/E_{ns}$$
(2)

where E_{ss} is the oedometer modulus of the stabilized soil with VA and E_{ns} is the oedometer modulus of the non-stabilized soil (VA = 0%) for a constant stress level. IF indicates the settlement characteristics of the VA-soil mixture. In the following part, the effect of VA percentage, curing time, and condition (saturated or unsaturated) on IF are discussed.

Effect of the VA percentage on IF. Figure 11 shows the VA percentages variation versus IF for the OMC condition. Increasing the VA percentage until 15%, the IF increases for all the stress levels and declines for VA_{20} . Indeed, for a higher amount of VA, the higher settlement is induced by VA_{20} , and IF reduces consequently.

Figure 12 shows the results of the IF for the saturated one-dimensional compression tests (conventional consolidation tests). The more VA added to the soil, the more IF increases. Indeed, settlement decreases consistently with increasing the VA percentage for the saturated conditions. By comparing the results for both OMC and saturated conditions, the IF evolution can be attributed to the lack of water in the VA₂₀. Hence, fabricated resistant bonds are smaller as in VA₁₅. For the saturated condition, since the sample is brimmed with water, the VA pozzolanic reaction continues, and a higher IF is reached. The VA compressibility properties are higher than the soil one³⁰; therefore, for unsaturated conditions, adding more VA from 15 to 20% requires more water for the pozzolanic reaction. Settlements are reduced for VA₂₀ due to the existence of more VA in the sample.

Effect of the curing time on IF. As already stated, VA is a type of cementitious material, so the curing time (pozzolanic reaction period) has a remarkable impact on the samples strength. In the current study, the oedometer

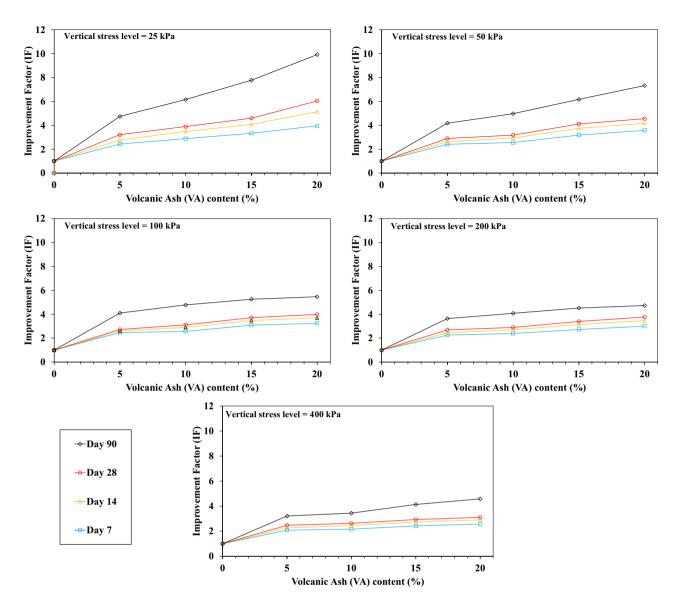


Figure 12. Influence of the volcanic ash (VA) content on the improvement factor (IF) for saturated conditions.

modulus of the VA-soil admixture are determined at 7, 14, 28, and 90 days of curing. Curings were conducted for OMC and saturated conditions, results are shown in Figs. 13 and 14, respectively. For both conditions, IF significantly increased. For instance, for a given stress level namely 25 kPa for VA_5D_7 -OMC and VA_5D_{90} -OMC, IF raised up to 196% for the long-term curing period in contrast with its short-term curing time ($IF_7 days = 2.6$ and $IF_{90} days = 5.1$). For the OMC states, due to the lack of enough water for the pozzolanic reaction, the IF remains almost constant after 30 days of curing time. While, IF increases relatively linearly by increasing the curing time for the saturated state. The pozzolanic reaction requires water, and the more water there is, the more resistance bonds are produced, so that at saturated conditions, IF considerably increases until 90 days of curing time.

Stress level effect on IF. As stated previously, the oedometer modulus is determined for five different stress levels. Figure 15 a,b indicate the IF changes with various stress levels for VA₁₅ in OMC and saturated conditions. An indirect nonlinear relationship between the stress level and IF is observed for all the curing times. The IF decreases dramatically with the stress level increase. The bonds between the soil and VA which were fabricated during curing time can be fractured under the loading application. Indeed, the higher the load level, the more bonds are broken. It can also be seen in Fig. 15 that the relationship between the IF and stress level can be interpolated as a power function, $IF = k(\frac{\sigma}{P_{atm}})^n$, and the measures of the R-squared value indicate a good fit for the data. In the interpolated function, k and n are the constants which vary due to the curing condition, time, and VA content. These parameters, k and n, respectively vary based on the curing condition and stress level.

As indicated in Fig. 16, the variation of k and n with the percentage of VA shows an analogous trend with Figs. 11 and 12. Additional VA expands the fabricated bonds which make the VA-soil mixture more brittle and leads to the higher values of k except for VA₂₀-OMC. Therefore, this fragility causes more cracks appearance

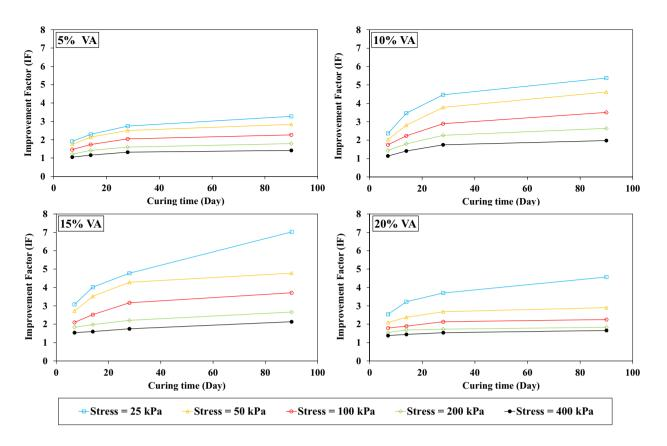


Figure 13. Influence of the curing time on the improvement factor (IF) for the optimum moisture content (OMC) conditions.

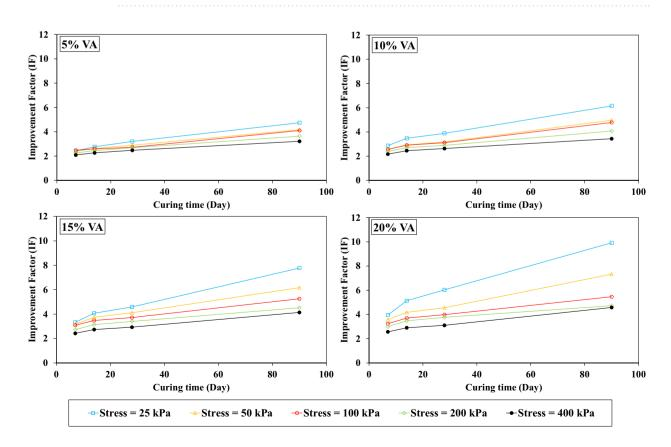


Figure 14. Influence of the curing time on the improvement factor (IF) for the saturated conditions.

Scientific Reports | (2022) 12:14524 |

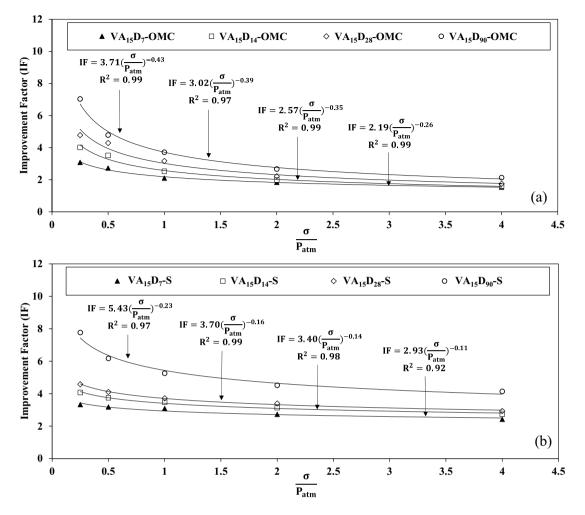


Figure 15. Improvement factor (IF) changes with the stress level for 15% additional of volcanic ash (VA_{15}) for different states; (a) optimum moisture content (OMC), (b) saturated.

as the consequence of the stress application. Also, k values are greater for the saturated conditions rather than OMC states due to the presence of more pozzolanic bonds. In fact, the key parameters that affects k, are the VA percentage and curing conditions (time and moisture) and it depends on the formation of bonds. n has negative values which indicates the reduction effect of additional VA for higher stress levels. Likewise, n values are lower for saturated conditions. Because the more the moisture content is, the less the clay behavior is brittle. Therefore, samples prepared using OMC conditions are more brittle than the saturated state, and n has a greater value for the OMC conditions.

Effect of VA on the consolidation parameter. Figure 17 shows the one-dimensional compression tests at saturated conditions (conventional consolidation tests). Figure 17 presents the typical consolidation test graph for different percentages of VA at 90 days of curing time. As stated previously, additional VA increases the void ratio which leads to shifting the graph up. The Compression Index (C_c) shows the capability of the soil to decrease its volume under external loads. Figure 18 illustrates the variation of C_c with the VA percentage at different curing times. As seen, adding VA to the soil decreases the C_c , while more VA influences C_c for the short-term curing time. This effect becomes important when the sample is cured for 90 days. Shaped bonds are fragmented by additional VA for short-term curing time. This short-term curing period trend can be attributed to the fact that resistance bonds are broken at high stress levels and C_c is determined at the final increment of loading (tangential slope at 400 kPa stress). In terms of 90 days curing time, for example, C_c decreases down to 60%, from 0.082 to 0.032, for VA₂₀-D₇-S and VA₂₀-D₉₀-S.

The swelling coefficient (C_s) which reveals the capability of the soil to increase its volume after unloading. Figure 19 shows changes of C_s with the VA content. Correspondingly, VA has a negligible impact on C_s and exclusively for short-term curing time. Nevertheless, C_s decreases for long-term curing times with increasing the VA percentage. Pozzolanic bonds hinder swelling to a limited extent when they are well fabricated. More specifically, the Recompression Index (C_c determination at the initial increment of loading, C_r), is also assessed to elaborate on the effect of additional VA on settlement properties. Figure 20 indicates the C_r changes with VA

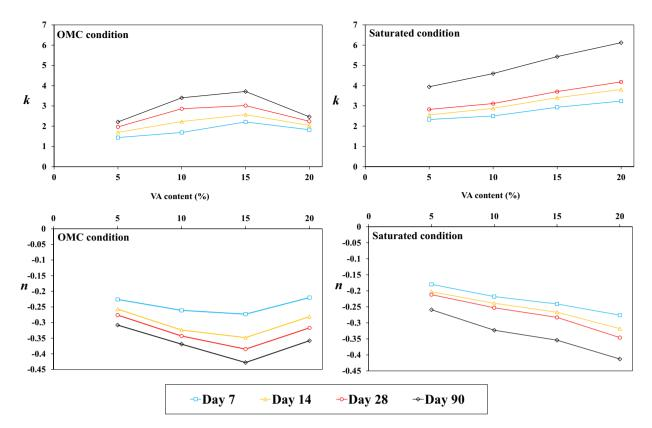


Figure 16. Influence of the volcanic ash (VA) content and curing time on *n* and *k*.

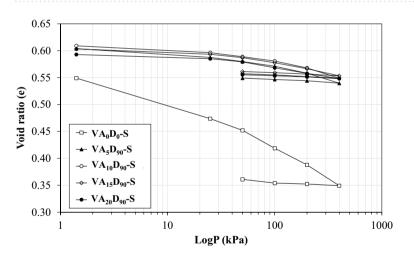


Figure 17. Consolidation curve for different volcanic ash (VA) contents at 90 days of curing time.

content. C_r decreases with the VA increase. This reduction becomes linear by adding extra VA. Therefore, it can be stated that addition of VA to the soil is effective for consolidation parameters at lower stress levels.

Conclusion

In this study, the feasibility of using Volcanic Ashes (VA) for clayey soils stabilization is investigated by employing compaction, uniaxial compression, and one-dimensional compression tests. Four different percentages of VA (i.e. 5, 10, 15, and 20%), were added to the soil in order to study the VA effect on the uniaxial strength as well as on the oedometer modulus at the Optimum Moisture Content (OMC) and fully saturated conditions during curing periods varying from 7 to 90 days. The impact of VA on consolidation parameters was evaluated. The laboratory investigations allow to obtain the following conclusions:

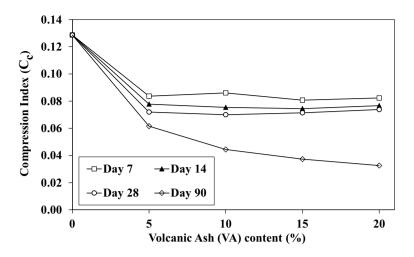


Figure 18. Influence of the volcanic ash (VA) on the compression index (C_c) with the curing time.

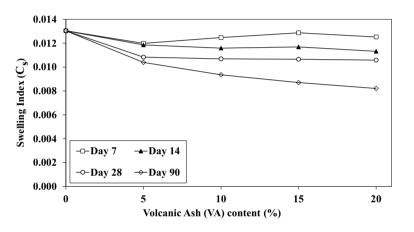


Figure 19. Influence of the volcanic ash (VA) content on the swelling index (C_s) for various curing time.

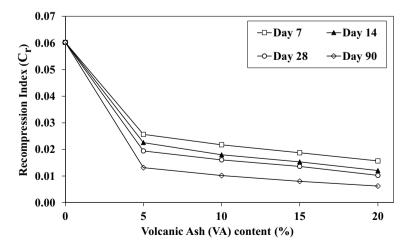


Figure 20. Influence of the volcanic ash (VA) content on the recompression index (C_r) for different curing times.

- Using VA increases the void ratio and OMC. This can be attributed to the space and bond formation after the pozzolanic reaction. Therefore, additional VA increases the water absorption,
- For the OMC conditions, the optimum percentage of additional VA is respectively equal to 5% and 15% for the uniaxial and 1-D compression tests. While, for saturated curing conditions, no optimum VA was observed for both tests. In other terms, it was found that the presence of water allows the production of the bonds formation,
- The soil stiffness parameters are significantly improved by adding VA, and this improvement is more important for saturated curing conditions,
- Concerning the curing periods, for a constant percentage of VA, short-term curing condition (7 days)
 increases the Improvement Factor (IF). Nevertheless, the enhancement is more remarkable for long-term
 curing conditions (14 days and more). Indeed, more bonds are fabricated by the pozzolanic reaction throughout the curing time,
- In terms of stress level, it can be stated that using VA would be more productive for low service loads. Otherwise, the fabricated bonds fragment, hence, both stiffness and resilience are diminished. Therefore, stabilization with VA would be functional for pavement design in contrast with foundation-based improvement,
- The addition of VA decreases the Recompression Index (C_r) more dramatically than the Compression Index (C_c). It has a low impact on the Swelling Index (C_s). Adding extra additional VA has a negligible effect on the consolidation parameters at short-term (up to 28 days) and it becomes considerable for long-term (i.e. 90 days).

Data availability

All data generated or analyzed during this study are included in this published article. The raw data is also available from the corresponding author on reasonable request.

Received: 9 April 2022; Accepted: 18 August 2022 Published online: 25 August 2022

References

- Dastpak, P., Abrishami, S., Sharifi, S. & Tabaroei, A. Experimental study on the behavior of eccentrically loaded circular footing model resting on reinforced sand. *Geotext. Geomembr.* 48, 647–654. https://doi.org/10.1016/j.geotexmem.2020.03.009 (2020).
- Nimbalkar, S., Indraratna, B., Dash, S. K. & Christie, D. Improved performance of railway ballast under impact loads using shock mats. J. Geotech. Geoenviron. Eng. 138, 281–294. https://doi.org/10.1061/(ASCE)GT.1943-5606.0000598 (2012).
- Indraratna, B., Nimbalkar, S., Christie, D., Rujikiatkamjorn, C. & Vinod, J. Field assessment of the performance of a ballasted rail track with and without geosynthetics. J. Geotech. Geoenviron. Eng. 136, 907–917. https://doi.org/10.1061/(ASCE)GT.1943-5606. 0000312 (2010).
- Ahmadi, H., Janati, S. & JamshidiChenari, R. Strength parameters of stabilized clay using polypropylene fibers and nano-MgO: An experimental study. *Geotech. Geol. Eng.* 38, 2845–2858. https://doi.org/10.1007/s10706-020-01191-y (2020).
- Nima, L., Suksun, H., Zaimi, A. M. M., Md, T. M. & Tonnizam, M. E. Improvement of problematic soils with biopolymer—An environmentally friendly soil stabilizer. *J. Mater. Civ. Eng.* 29, 4016204. https://doi.org/10.1061/(ASCE)MT.1943-5533.0001706 (2017).
- Ni, J., Li, S.-S., Ma, L. & Geng, X.-Y. Performance of soils enhanced with eco-friendly biopolymers in unconfined compression strength tests and fatigue loading tests. *Constr. Build. Mater.* 263, 120039. https://doi.org/10.1016/j.conbuildmat.2020.120039 (2020).
- JamshidiChenari, R., KarimpourFard, M., PourghaffarMaghfarati, S., Pishgar, F. & Lemos Machado, S. An investigation on the geotechnical properties of sand–EPS mixture using large oedometer apparatus. *Constr. Build. Mater.* 113, 773–782. https://doi. org/10.1016/j.conbuildmat.2016.03.083 (2016).
- Rahgozar, M. A., Saberian, M. & Li, J. Soil stabilization with non-conventional eco-friendly agricultural waste materials: An experimental study. *Transp. Geotech.* 14, 52–60. https://doi.org/10.1016/j.trgeo.2017.09.004 (2018).
- Naeini, M., Mohammadinia, A., Arulrajah, A., Horpibulsuk, S. & Leong, M. Stiffness and strength characteristics of demolition waste, glass and plastics in railway capping layers. Soils Found. 59, 2238–2253. https://doi.org/10.1016/j.sandf.2019.12.009 (2019).
- Tabrizi, M. K., Abrishami, S., Hosseininia, E. S., Sharifi, S. & Ghorbani, S. Experimental investigation on the behavior of finegrained soils containing waste rubber tires under repeated and static loading using direct shear apparatus. *Constr. Build. Mater.* 223, 106–119. https://doi.org/10.1016/j.conbuildmat.2019.06.159 (2019).
- JamshidiChenari, R., Alaie, R. & Fatahi, B. Constrained compression models for tire-derived aggregate-sand mixtures using enhanced large scale oedometer testing apparatus. *Geotech. Geol. Eng.* 37, 2591–2610. https://doi.org/10.1007/s10706-018-00780-2 (2019).
- Hossain, K. M. A., Lachemi, M. & Easa, S. Stabilized soils for construction applications incorporating natural resources of Papua new Guinea. *Resour. Conserv. Recycl.* 51, 711–731. https://doi.org/10.1016/j.resconrec.2006.12.003 (2007).
- She, J., Lu, Z., Duan, Y., Yao, H. & Liu, L. Experimental study on the engineering properties of expansive soil treated with Al13. Sci. Rep. 10, 13930. https://doi.org/10.1038/s41598-020-70947-6 (2020).
- Zhang, J., Su, P., Wen, K., Li, Y. & Li, L. Environmental impact and mechanical improvement of MICP-treated coal fly ash-soil mixture. *Environ. Geotech.* https://doi.org/10.1680/jenge.19.00125 (2020).
- 15. Chenari, R.J., Fatahi, B., Ghorbani, A., & Alamoti, M.N. Evaluation of strength properties of cement stabilized sand mixed with EPS beads and fly ash. *Geomech. Eng.* (2018).
- Ardah, A., Chen, Q. & Abu-Farsakh, M. Evaluating the performance of very weak subgrade soils treated/stabilized with cementitious materials for sustainable pavements. *Transp. Geotech.* 11, 107–119. https://doi.org/10.1016/j.trgeo.2017.05.002 (2017).
- Khan, M. I. & Alhozaimy, A. M. Properties of natural pozzolan and its potential utilization in environmental friendly concrete. *Can. J. Civ. Eng.* 38, 71–78. https://doi.org/10.1139/L10-112 (2011).
- Turner, L. K. & Collins, F. G. Carbon dioxide equivalent (CO2-e) emissions: A comparison between geopolymer and OPC cement concrete. *Constr. Build. Mater.* 43, 125–130. https://doi.org/10.1016/j.conbuildmat.2013.01.023 (2013).
- Buazar, F. Impact of biocompatible nanosilica on green stabilization of subgrade soil. Sci. Rep. 9, 15147. https://doi.org/10.1038/ s41598-019-51663-2 (2019).
- Bang-Andreasen, T. et al. Application of wood ash leads to strong vertical gradients in soil pH changing prokaryotic community structure in forest top soil. Sci. Rep. 11, 742. https://doi.org/10.1038/s41598-020-80732-0 (2021).

- Xu, W., Li, K., Chen, L., Kong, W. & Liu, C. The impacts of freeze-thaw cycles on saturated hydraulic conductivity and microstructure of saline-alkali soils. Sci. Rep. 11, 18655. https://doi.org/10.1038/s41598-021-98208-0 (2021).
- Dąbska, A. & Léthel, A. Swelling behaviours of compacted lime-softening sludge for application in landfill liners. Sci. Rep. 11, 15220. https://doi.org/10.1038/s41598-021-94688-2 (2021).
- Al-Amoudi, O. S. B., Al-Homidy, A. A., Maslehuddin, M. & Saleh, T. A. Method and mechanisms of soil stabilization using electric arc furnace dust. Sci. Rep. 7, 46676. https://doi.org/10.1038/srep46676 (2017).
- Kumar, D. S. & Monowar, H. Lime stabilization of soils: Reappraisal. J. Mater. Civ. Eng. 24, 707–714. https://doi.org/10.1061/(ASCE) MT.1943-5533.0000431 (2012).
- Wang, D., Tawk, M., Indraratna, B., Heitor, A. & Rujikiatkamjorn, C. A mixture of coal wash and fly ash as a pavement substructure material. *Transp. Geotech.* 21, 100265. https://doi.org/10.1016/j.trgeo.2019.100265 (2019).
- Bensaifi, E., Bouteldja, F., Nouaouria, M. S. & Breul, P. Influence of crushed granulated blast furnace slag and calcined eggshell waste on mechanical properties of a compacted marl. *Transp. Geotech.* 20, 100244. https://doi.org/10.1016/j.trgeo.2019.100244 (2019).
- Bahadori, H., Hasheminezhad, A. & Taghizadeh, F. Experimental study on marl soil stabilization using natural pozzolans. J. Mater. Civ. Eng. 31, 04018363. https://doi.org/10.1061/(ASCE)MT.1943-5533.0002577 (2019).
- Liu, Z., Cai, C. S., Liu, F. & Fan, F. Feasibility study of loess stabilization with fly ash-based geopolymer. J. Mater. Civ. Eng. 28, 04016003. https://doi.org/10.1061/(ASCE)MT.1943-5533.0001490 (2016).
- Xiao, H., Wang, W. & Goh, S. H. Effectiveness study for fly ash cement improved marine clay. Constr. Build. Mater. 157, 1053–1064. https://doi.org/10.1016/j.conbuildmat.2017.09.070 (2017).
- Mir, B. A. & Sridharan, A. Volume change behavior of clayey soil-fly ash mixtures. Int. J. Geotech. Eng. 8, 72–83. https://doi.org/ 10.1179/1939787913Y.0000000004 (2014).
- Ma, C., Xie, Y., Long, G., Chen, B. & Chen, L. Effects of fly ash on mechanical and physical properties of earth-based construction. Constr. Build. Mater. 157, 1074–1083. https://doi.org/10.1016/j.conbuildmat.2017.09.122 (2017).
- Solanki, P., Zaman, M. M. & Dean, J. Resilient modulus of clay subgrades stabilized with lime, class C fly ash, and cement kiln dust for pavement design. *Transp. Res. Rec.* 2186, 101–110. https://doi.org/10.3141/2186-11 (2010).
- Pinilla, J., Miller, G., Cerato, A. & Snethen, D. Influence of curing time on the resilient modulus of chemically stabilized soils. Geotech. Test. J. 34, 364–372. https://doi.org/10.1520/GTJ103369 (2011).
- Edil, T. B., Acosta, H. A. & Benson, C. H. Stabilizing soft fine-grained soils with fly ash. J. Mater. Civ. Eng. 18, 283–294. https://doi. org/10.1061/(ASCE)0899-1561(2006)18:2(283) (2006).
- Pandian, N. & Krishna, K. The pozzolanic effect of fly ash on the California bearing ratio behavior of black cotton soil. J. Test. Eval. 31, 11586. https://doi.org/10.1520/JTE12375J (2003).
- Li, M., Fang, C., Kawasaki, S. & Achal, V. Fly ash incorporated with biocement to improve strength of expansive soil. Sci. Rep. 8, 2565. https://doi.org/10.1038/s41598-018-20921-0 (2018).
- Turner, J. Evaluation of western coal fly ashes for stabilization of low-volume roads. in *Test Soil Mix with Waste or Recycle Materials* (Wasemiller, M.A., Hoddinott, K.B. Eds.). 157–157-15. https://doi.org/10.1520/STP15649S (ASTM International, 1997).
- Hossain, K. M. A. & Mol, L. Some engineering properties of stabilized clayey soils incorporating natural pozzolans and industrial wastes. Constr. Build. Mater. 25, 3495–3501. https://doi.org/10.1016/j.conbuildmat.2011.03.042 (2011).
- Hastuty, I.P., & Ramadhany, G. The stability of clay using volcanic ash of Mount Sinabung North Sumatera and sugarcane bagasse ash with cbr and uct value. in MATEC Web Conference. Vol. 138. https://doi.org/10.1051/matecconf/201713804011 (2017).
- Iskandar, R., Hastuty, I. & Lubis, A. A study of the effectiveness of the use of gypsum and volcanic ash against the stability of clay soil in terms of UCT and CBR values. *IOP Conf. Ser. Mater. Sci. Eng.* **309**, 012025. https://doi.org/10.1088/1757-899X/309/1/012025 (2018).
- 41. ASTM. Standard Test Method for Liquid Limit, Plastic Limit and Plasticity Index of Soils. (ASTM D 4318-00, Annual Book of ASTM Standards, 2000).
- 42. ASTM. Standard Test Method for Particle Size Analysis of Soils. (ASTM D 422-00, Annual Book of ASTM Standards, 2000).
- 43. ASTM. Standard Test Methods for Specific Gravity of Soil Solids by Water Pycnometer. (ASTM D 854-14, Annual Book of ASTM Standards, 2014).
- 44. D. 2-98 ASTM, Standard Practice for Classification of Soils for Engineering Purposes (Unified Soil Classification System) (2011).
- 45. D. ASTM, Standard Practice for Classification of Soils and Soil-Aggregate Mixtures for Highway Construction Purposes. Vol. 3282 (West Conshohocken American Society Testing and Materials, 2004).
- 46. A. Standard, Standard Specification for Coal Fly Ash and Raw or Calcined Natural Pozzolan for Use in Concrete (ASTM Standard C. 618, 2012).
- 47. ASTM. Standard Test Methods for Laboratory Compaction Characteristics of Soil Using Standard Effort. (ASTM D 698. Annual Book of ASTM Standards, 2012).
- 48. ASTM. Standard Test Method for Unconfined Compressive Strength of Cohesive Soil. (ASTM D 2166-00, Annual Book of ASTM Standards, 2000).
- 49. Ladd, R. S. Preparing test specimens using undercompaction. Geotech. Test. J. 1, 16-23. https://doi.org/10.1520/GTJ10364J (1978).
- 50. ASTM. Standard Test Methods for One-Dimensional Consolidation Properties of Soils Using Incremental Loading. (ASTM D 2435-04, Annual Book of ASTM Standards, 2004).

Acknowledgements

The authors wish to express their gratitude for Dr. Sanjay Nimbalkar from University of Technology Sydney who patiently reviewed the manuscript and gave constructive comments.

Author contributions

Mohammad Amin Sayyah: testing, writing, conceptualization, reviewing.Saeed Abrishami: supervision, editing, conceptualization, methodology, reviewing.Pooya Dastpak: writing original draft, conceptualization, reviewing, editing.Daniel Dias: reviewing, editing, conceptualization, methodology.

Competing interests

The authors declare no competing interests.

Additional information

Correspondence and requests for materials should be addressed to S.A.

Reprints and permissions information is available at www.nature.com/reprints.

Publisher's note Springer Nature remains neutral with regard to jurisdictional claims in published maps and institutional affiliations.

Open Access This article is licensed under a Creative Commons Attribution 4.0 International License, which permits use, sharing, adaptation, distribution and reproduction in any medium or format, as long as you give appropriate credit to the original author(s) and the source, provide a link to the Creative Commons licence, and indicate if changes were made. The images or other third party material in this article are included in the article's Creative Commons licence, unless indicated otherwise in a credit line to the material. If material is not included in the article's Creative Commons licence and your intended use is not permitted by statutory regulation or exceeds the permitted use, you will need to obtain permission directly from the copyright holder. To view a copy of this licence, visit http://creativecommons.org/licenses/by/4.0/.

© The Author(s) 2022